Characteristics of RTS

- Large and complex
- Concurrent control of separate system components
- Facilities to interact with special purpose hardware.
- Guaranteed response times
- Extreme reliability
- Efficient implementation

Aim

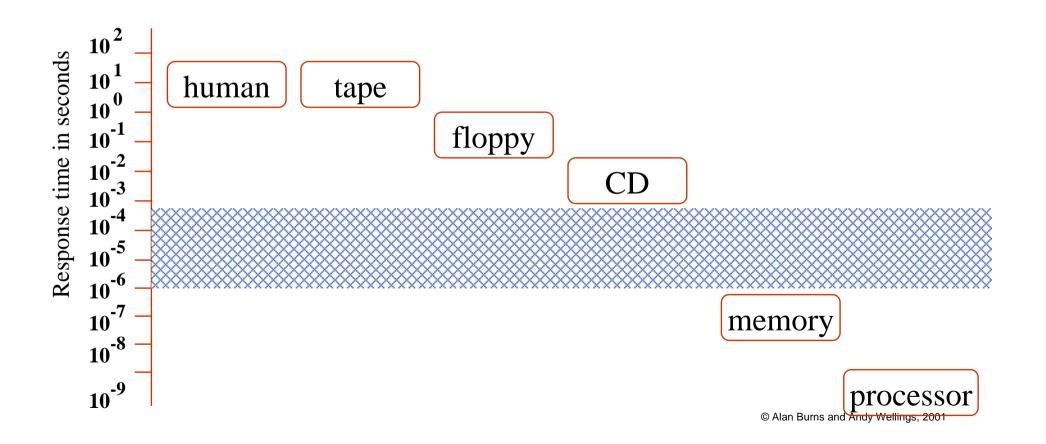
- To illustrate the requirements for concurrent programming
- To demonstrate the variety of models for creating processes
- To show how processes are created in Ada (tasks), POSIX/C (processes and threads) and Java (threads)
- To lay the foundations for studying inter-process communication

Concurrent Programming

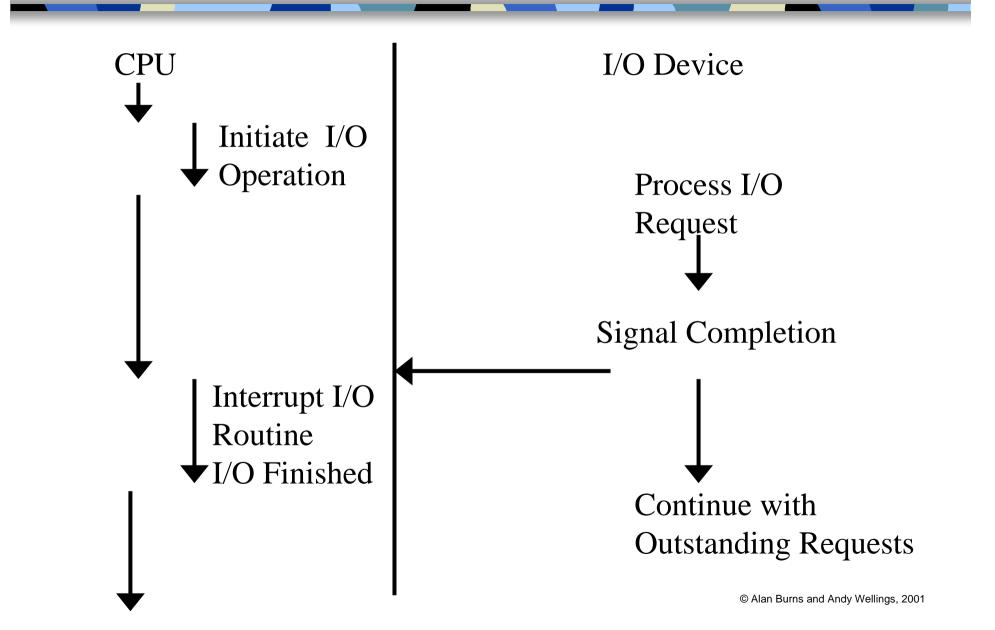
- The name given to programming notation and techniques for expressing potential parallelism and solving the resulting synchronization and communication problems
- Implementation of parallelism is a topic in computer systems (hardware and software) that is essentially independent of concurrent programming
- Concurrent programming is important because it provides an abstract setting in which to study parallelism without getting bogged down in the implementation details

Why we need it

To fully utilise the processor



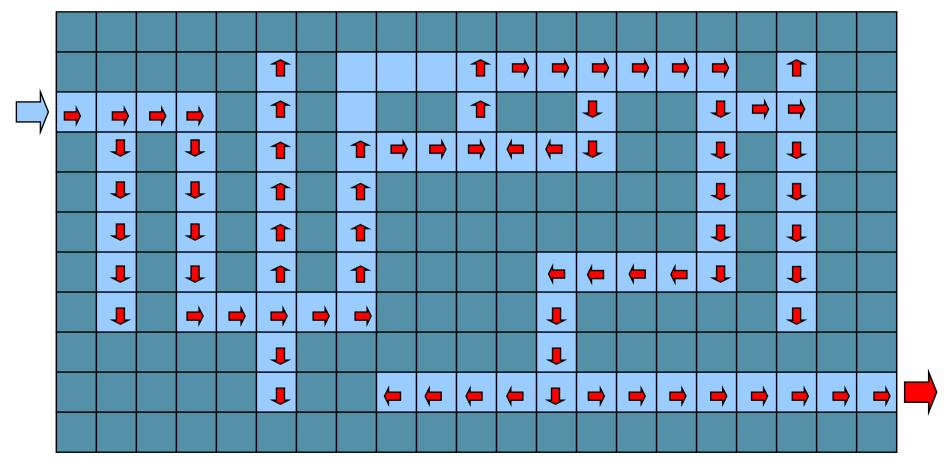
Parallelism Between CPU and I/O Devices



Why we need it

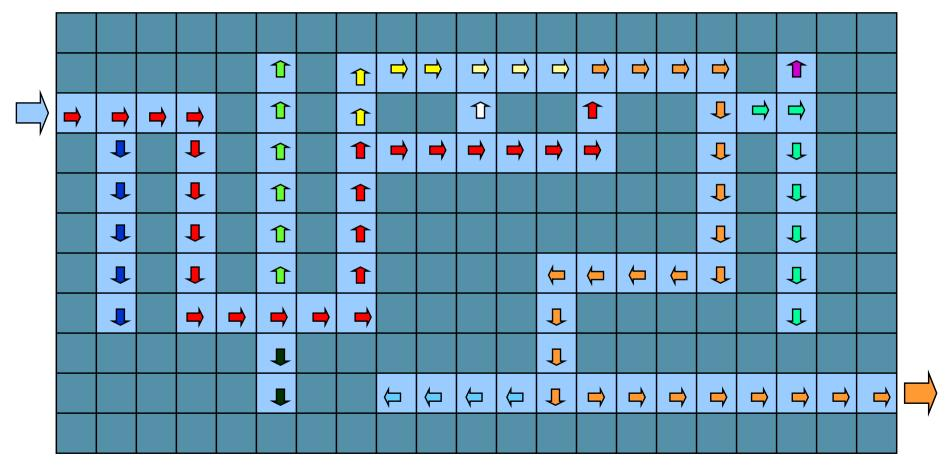
- To allow the expression of potential parallelism so that more than one computer can be used to solve the problem
- Consider trying to find the way through a maze

Sequential Maze Search



© Alan Burns and Andy Wellings, 2001

Concurrent Maze Search

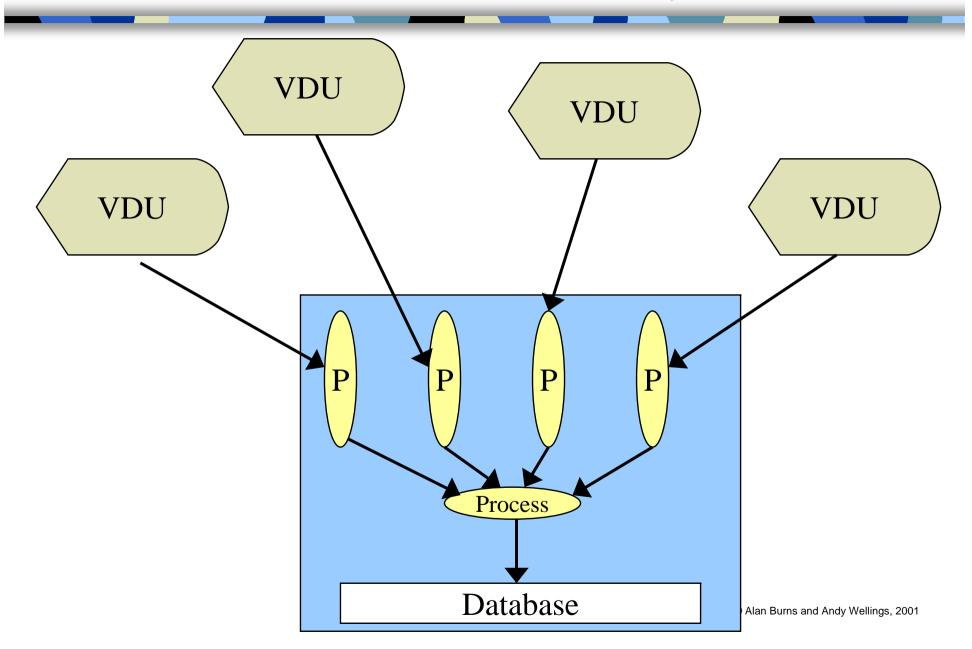


© Alan Burns and Andy Wellings, 2001


Why we need it

- To model the parallelism in the real world
- Virtually all real-time systems are inherently concurrent
 devices operate in parallel in the real world
- This is, perhaps, the main reason to use concurrency

Airline Reservation System



Air Traffic Control



Why we need it

- The alternative is to use sequential programming techniques
- The programmer must construct the system so that it involves the cyclic execution of a program sequence to handle the various concurrent activities
- This complicates the programmer's already difficult task and involves him/her in considerations of structures which are irrelevant to the control of the activities in hand
- The resulting programs will be more obscure and inelegant
- It makes decomposition of the problem more complex
- Parallel execution of the program on more than one processor will be much more difficult to achieve
- The placement of code to deal with faults is more problematic

Terminology

- A concurrent program is a collection of autonomous sequential processes, executing (logically) in parallel
- Each process has a single thread of control
- The actual implementation (i.e. execution) of a collection of processes usually takes one of three forms.

Multiprogramming

processes multiplex their executions on a single processor

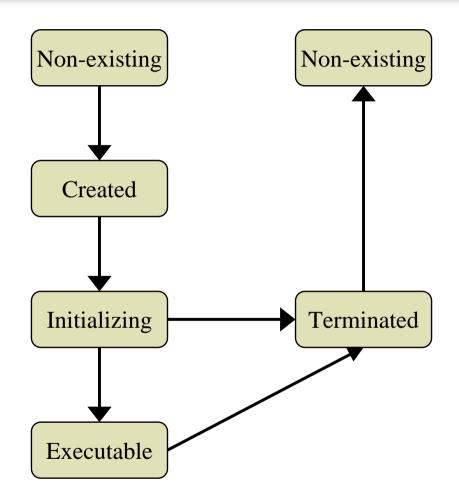
Multiprocessing

 processes multiplex their executions on a multiprocessor system where there is access to shared memory

Distributed Processing

 processes multiplex their executions on several processors which do not share memory

Process States



Run-Time Support System

- An RTSS has many of the properties of the scheduler in an operating system, and sits logically between the hardware and the application software.
- In reality it may take one of a number of forms:
 - A software structure programmed as part of the application. This is the approach adopted in Modula-2.
 - A standard software system linked to the program object code by the compiler. This is normally the structure with Ada programs.
 - A hardware structure microcoded into the processor for efficiency. An occam2 program running on the transputer has such a run-time system. The aJile Java processor is another example.

Processes and Threads

- All operating systems provide processes
- Processes execute in their own virtual machine (VM) to avoid interference from other processes
- Recent OSs provide mechanisms for creating threads within the same virtual machine; threads are sometimes provided transparently to the OS
- Threads have unrestricted access to their VM
- The programmer and the language must provide the protection from interference
- Long debate over whether language should define concurrency or leave it up to the O.S.
 - Ada and Java provide concurrency
 - C, C++ do not

Concurrent Programming Constructs

Allow

- The expression of concurrent execution through the notion of process
- Process synchronization
- Inter-process communication.

Processes may be

- independent
- cooperating
- competing

Concurrent Execution

Processes differ in

- Structure static, dynamic
- Level nested, flat

Language	Structure	Level
Concurrent Pascal	static	flat
occam2	static	nested
Modula	dynamic	flat
Ada	dynamic	nested
C/POSIX	dynamic	flat
Java	dynamic	nested

Concurrent Execution

- Granularity coarse (Ada, POSIX processes/threads, Java), fine (occam2)
- Initialization parameter passing, IPC
- Termination
 - completion of execution of the process body;
 - suicide, by execution of a *self-terminate* statement;
 - abortion, through the explicit action of another process;
 - occurrence of an untrapped error condition;
 - never: processes are assumed to be non-terminating loops;
 - when no longer needed.

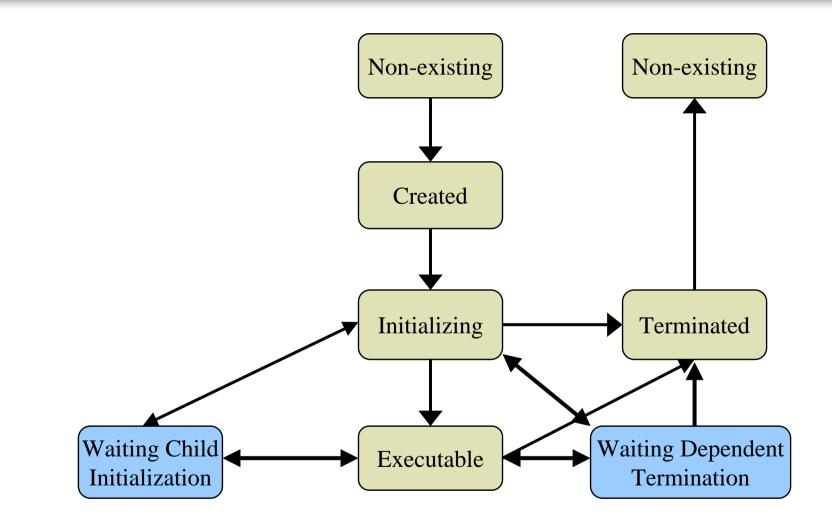
Nested Processes

- Hierarchies of processes can be created and interprocess relationships formed
- For any process, a distinction can be made between the process (or block) that created it and the process (or block) which is affected by its termination
- The former relationship is know as parent/child and has the attribute that the parent may be delayed while the child is being created and initialized
- The latter relationship is termed guardian/dependent. A process may be dependent on the guardian process itself or on an inner block of the guardian
- The guardian is not allowed to exit from a block until all dependent processes of that block have terminated

Nested Processes

- A guardian cannot terminate until all its dependents have terminated
- A program cannot terminate until all its processes have terminated
- A parent of a process may also be its guardian (e.g. with languages that allow only static process structures)
- With dynamic nested process structures, the parent and the guardian may or may not be identical

Process States



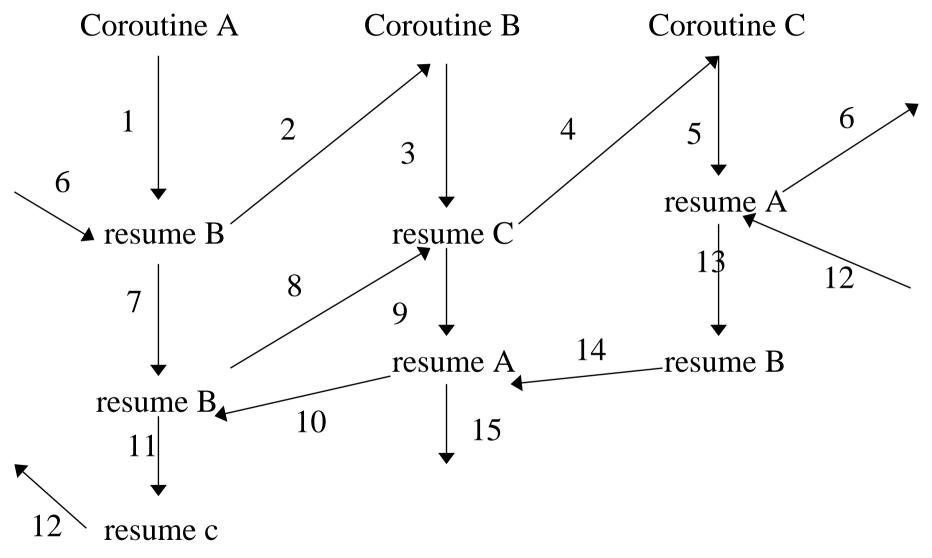
Processes and Objects

- Active objects undertake spontaneous actions
- Reactive objects only perform actions when invoked
- Resources reactive but can control order of actions
- Passive reactive, but no control over order
- Protected resource passive resource controller
- Server active resource controller

Process Representation

- Coroutines
- Fork and Join
- Cobegin
- Explicit Process Declaration

Coroutine Flow Control



Note

- No return statement only a resume statement
- The value of the data local to the coroutine persist between successive calls
- The execution of a coroutine is supended as control leaves it, only to carry on where it left off when it resumed

Do coroutines express true parallelism?

Fork and Join

- The fork specifies that a designated routine should start executing concurrently with the invoker
- Join allows the invoker to wait for the completion of the invoked routine

```
function F return is ...;
procedure P;
    ...
    C:= fork F;
    ...
    J:= join C;
    ...
end P;
```

- After the fork, P and F will be executing concurrently. At the point of the join, P will wait until the F has finished (if it has not already done so)
- Fork and join notation can be found in Mesa and UNIX/POSIX

UNIX Fork Example

```
for (I=0; I!=10; I++) {
    pid[I] = fork();
}
wait . . .
```

How many processes created?

© Alan Burns and Andy Wellings, 2001

Cobegin

The cobegin (or parbegin or par) is a structured way of denoting the concurrent execution of a collection of statements:

> cobegin S1; S2; S3; . . Sn coend

- S1, S2 etc, execute concurrently
- The statement terminates when S1, S2 etc have terminated
- Each Si may be any statement allowed within the language
- Cobegin can be found in Edison and occam2. © Alan Burns and Andy Wellings, 2001

Explicit Process Declaration

- The structure of a program can be made clearer if routines state whether they will be executed concurrently
- Note that this does not say when they will execute

```
task body Process is
begin
```

end;

 Languages that support explicit process declaration may have explicit or implicit process/task creation

Tasks and Ada

- The unit of concurrency in Ada is called a task
- Tasks must be explicitly declared, there is no fork/join statement, COBEGIN/PAR etc
- Tasks may be declared at any program level; they are created implicitly upon entry to the scope of their declaration or via the action of an allocator
- Tasks may communicate and synchronise via a variety of mechanisms: rendezvous (a form of synchronised message passing), protected units (a form of monitor/conditional critical region), and shared variables

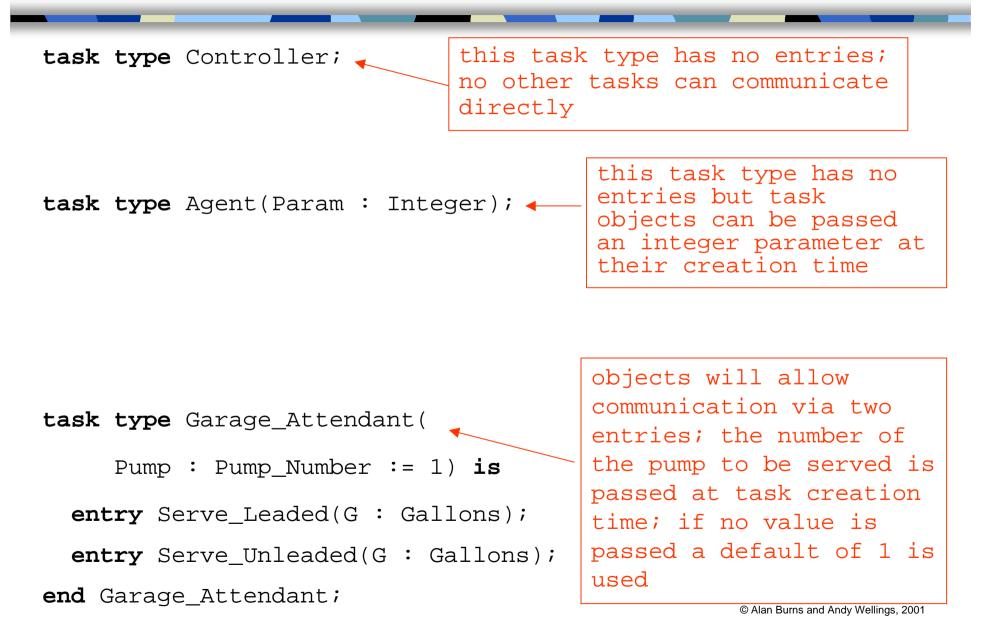
Task Types and Task Objects

- A task can be declared as a type or as a single instance (anonymous type)
- A task type consists of a specification and a body
- The specification contains
 - the type name
 - an optional discriminant part which defines the parameters that can be passed to instances of the task type at their creation time
 - a visible part which defines any entries and representation clauses
 - a private part which defines any hidden entries and representation clauses

Example Task Structure

<pre>task type Server (Init : Parameter) is entry Service; end Server;</pre>	specification
task body Server is	
begin	
•••	
accept Service do	
Sequence of statements;	body
end Service;	
• • •	
end Server;	

Example Task Specifications



An Example

```
type User is (Andy, Neil, Alan);
task type Character Count(Max : Integer := 100;
                           From : User := Andy);
task body Character Count is
 use Ada.Text_IO, User_IO, Ada.Integer_Text_IO;
 Digit Count, Alpha Count, Rest : Natural := 0;
  Ch : Character;
begin
  for I in 1 .. Max loop
  Get_From_User(From, Ch);
    case Ch is
      when '0' ... '9' =>
        Digit_Count := Digit_Count + 1;
        . . .
    end case;
  end loop;
  -- output values
end Character_Count;
```

Creation of Tasks

```
Main_Controller : Controller;
```

```
Attendant1 : Garage_Attendant(2);
```

Input_Analyser : Character_Count(30, Andy);
type Garage_Forecourt is array (1 .. 10) of

Garage_Attendant;

GF : Garage_Forecourt;

type One_Pump_Garage(Pump : Pump_Number := 1) is

record

- P : Garage_Attendant(Pump);
- C : Cashier(Pump);

end record;

OPG : One_Pump_Garage(4);

```
type Dimension is (Xplane, Yplane, Zplane);
task type Control(Dim : Dimension);
C1 : Control(Xplane);
C2 : Control(Yplane);
C3 : Control(Zplane);
task body Control is
  Position : Integer; -- absolute position
  Setting : Integer; -- relative movement
begin
  Position := 0;
                                -- rest position
  loop
    New Setting (Dim, Setting);
    Position := Position + Setting;
    Move Arm (Dim, Position);
  end loop;
                                                  © Alan Burns and Andy Wellings, 2001
end Control;
```



 Task discriminant do not provide a general parameter passing mechanism. Discriminants can only be of a discrete type or access type

- GF : Garage_Forecourt;
- All Garage_Attendants have to be passed the same parameter (the default)
- How can we get around this problem?

Work-around for Task Arrays and Discriminants

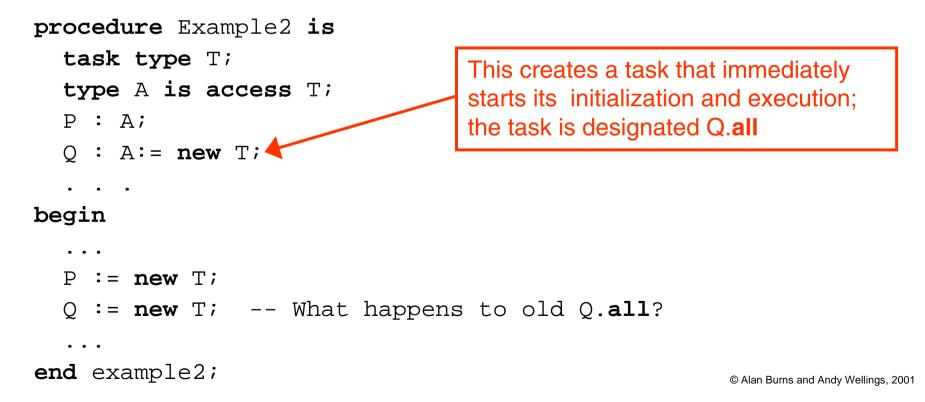
```
package Count is
  function Assign_Pump_Number return Pump_Number;
end Count;
package body Count is
  Number : Pump_Number := 0;
  function Assign_Pump_Number return Pump_Number is
  begin
     Number := Number + 1; return Number;
end Assign_Pump_Number;
end Count;
```

A Procedure with Two Tasks

```
procedure Example1 is
  task A;
  task B;
  task body A is
    -- local declarations for task A
  begin
    -- sequence of statement for task A
  end A;
  task body B is
    -- local declarations for task B
  begin
    -- sequence of statements for task B
  end B;
begin
       -- tasks A and B start their executions before
       -- the first statement of the procedure's sequence
       -- of statements.
       . . .
end Example1; -- the procedure does not terminate
               -- until tasks A and B have
                                                     © Alan Burns and Andy Wellings, 2001
               -- terminated.
```

Dynamic Task Creation

- By giving non-static values to the bounds of an array (of tasks), a dynamic number of tasks is created.
- Dynamic task creation can be obtained explicitly using the "new" operator on an access type (of a task type)

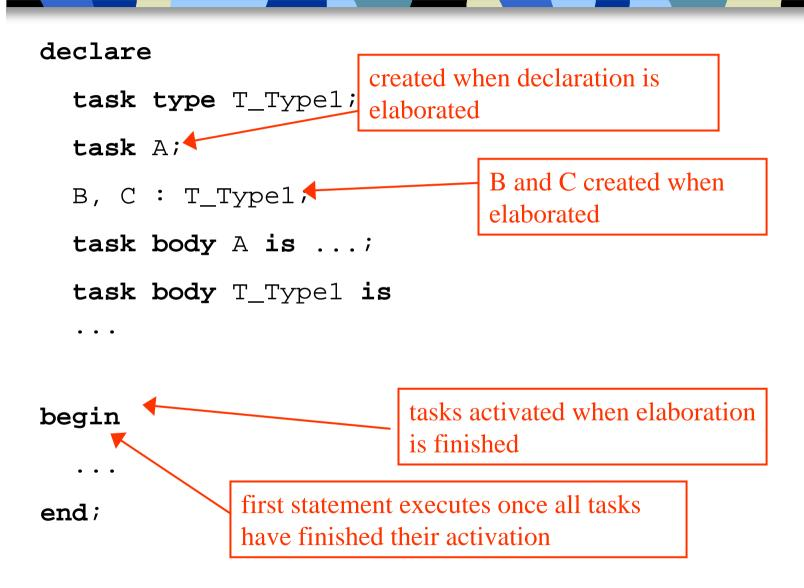


Activation, Execution & Finalisation

The execution of a task object has three main phases:

- Activation the elaboration of the declarative part, if any, of the task body (any local variables of the task are created and initialised during this phase)
- Normal Execution the execution of the statements within the body of the task
- Finalisation the execution of any finalisation code associated with any objects in its declarative part

Task Activation



Task Activation

- All static tasks created within a single declarative region begin their activation immediately the region has elaborated
- The first statement following the declarative region is not executed until all tasks have finished their activation
- Follow activation, the execution of the task object is defined by the appropriate task body
- A task need not wait for the activation of other task objects before executing its body
- A task may attempt to communicate with another task once that task has been created; the calling task is delayed until the called task is ready

Dynamic Task Activation

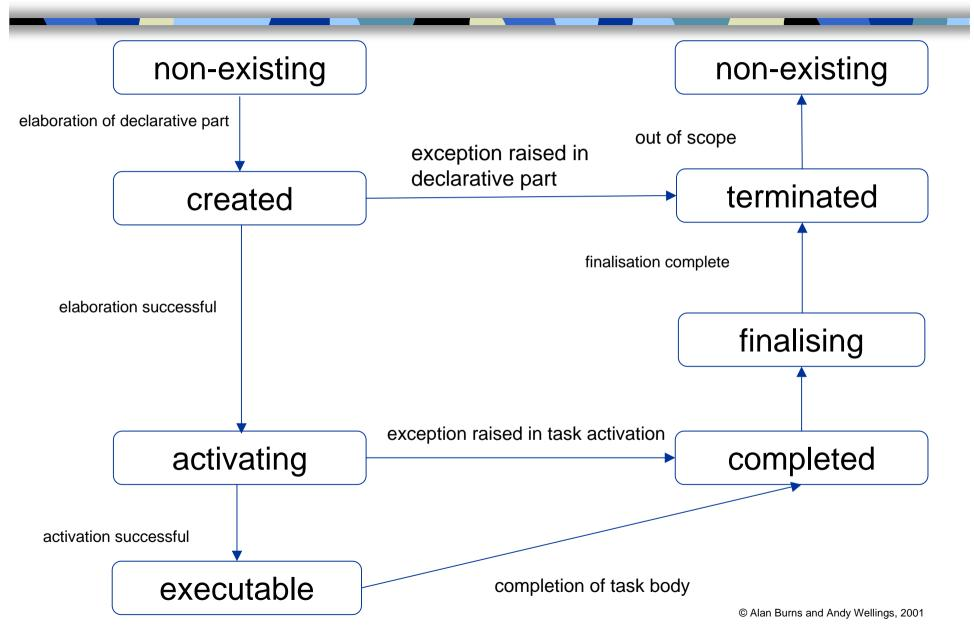
- Dynamic tasks are activated immediately after the evaluation of the allocator (the new operator) which created them
- The task which executes the allocator is blocked until all the created task(s) have finished their activation

end;

Exceptions and Task Activation

- If an exception is raised in the elaboration of a declarative part, any tasks created during that elaboration are never activated but become terminated
- If an exception is raised during a task's activation, the task becomes completed or terminated and the predefined exception Tasking_Error is raised prior to the first executable statement of the declarative block (or after the call to the allocator); this exception is raised just once
- The raise will wait until all currently activating tasks finish their activation

Task States in Ada



Creation and Hierarchies

- A task which is responsible for creating another task is called the parent of the task, and the created task is called the child
- When a parent task creates a child, it must wait for the child to finish activating
- This suspension occurs immediately after the action of the allocator, or after it finishes elaborating the associated declarative part

Termination and Hierarchies

- The parent of a task is responsible for the creation of a child
- The master of a dependent task must wait for the dependent to terminate before itself can terminate
- In many cases the parent is also the master

```
task Parent_And_Master;
```

```
task body Parent_And_Master is
  task Child_And_Dependent;
  task body Child_And_Dependent is
  begin ... end;
begin
  ...
end Parent_And_Master;
```

Master Blocks

declare -- internal MASTER block

- -- declaration and initialisation of local variables
- -- declaration of any finalisation routines

task Dependent;

task body Dependent is begin ... end;

begin -- MASTER block

• • •

- end; -- MASTER block
- The task executing the master block creates Dependent and therefore is its parent
- However, it is the MASTER block which cannot exit until the Dependent has terminated (not the parent task)

Termination and Dynamic Tasks

The master of a task created by the evaluation of an allocator is the declarative region which contains the access type definition

declare

```
task type Dependent;
  type Dependent Ptr is access Dependent;
  A : Dependent_Ptr;
  task body Dependent is begin ... end;
begin
  declare
    B : Dependent;
    C : Dependent Ptr := new Dependent;
  begin
               must wait for B to terminate but not C.all;
    A := C;
               C.all could still be active although the name
  end 🗡
                C.all is out of scope; the task can still be
end;
                accessed via A
                                                 © Alan Burns and Andy Wellings, 2001
```

Termination and Library Units

- Tasks declared in library level packages have the main program as their master (in effect)
- Tasks created by an allocator whose access type is a library level package also have the main program as their master
- The main program cannot terminate until all library level tasks have terminated
- Actually, there is a conceptual task called the Environment Task which elaborates the library units before it calls the main procedure

Library Tasks

```
package Library Of Useful Tasks is
  task type Agent(Size : Integer := 128);
  Default_Agent : Agent;
end Library_Of_Useful_Tasks; -- a library package.
with Library Of Useful Tasks;
use Library Of Useful Tasks;
procedure Main is
 My Agent : Agent;
begin
 null;
end Main;
                Note: an exception raised in
                Default_Agent cannot be handled
```

by the Main program

Completion versus Termination

- A task completes when
 - finishes execution of its body (either normally or as the result of an unhandled exception).
 - it executes a "terminate" alternative of a select statement (see later) thereby implying that it is no longer required.
 - it is aborted.
- A task terminates when all is dependents have terminated.
- An unhandled exception in a task is isolated to just that task. Another task can enquire (by the use of an attribute) if a task has terminated:

```
if T'Terminated then -- for some task T
    -- error recovery action
end if;
```

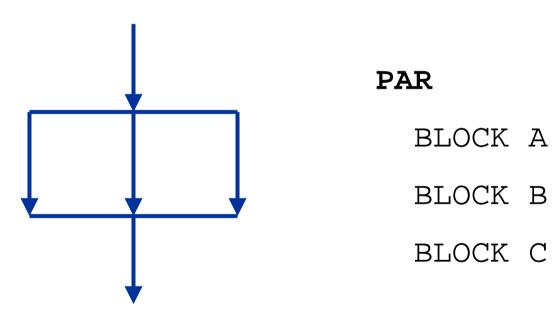
 However, the enquiring task cannot differentiate between normal or error termination of the other task. © Alan Burns and Andy Wellings, 2001

Task Abortion

- Any task can abort any other task whose name is in scope
- When a task is aborted all its dependents are also aborted — why?
- The abort facility allows wayward tasks to be removed
- If, however, a rogue task is anonymous then it cannot be named and hence cannot easily be aborted. How could you abort it?
- It is desirable, therefore, that only terminated tasks are made anonymous

COBEGIN and **PAR**

 Ada 95 has explicit process declaration for its model of concurrency. Other languages (e.g. occam) use a COBEGIN or PAR structure



How can this structure be represented in Ada 95?

Example Exam Question

- Explain fully the following relationships between processes (tasks) in the context of concurrent programming
 - parent <=> child
 - guardian (or master) <=> dependent
- Indicate in your answer the difference between a guardian process and a guardian block.
- Draw the state transition diagram for a process which during its life time can be a child, a parent, a guardian and a dependent.

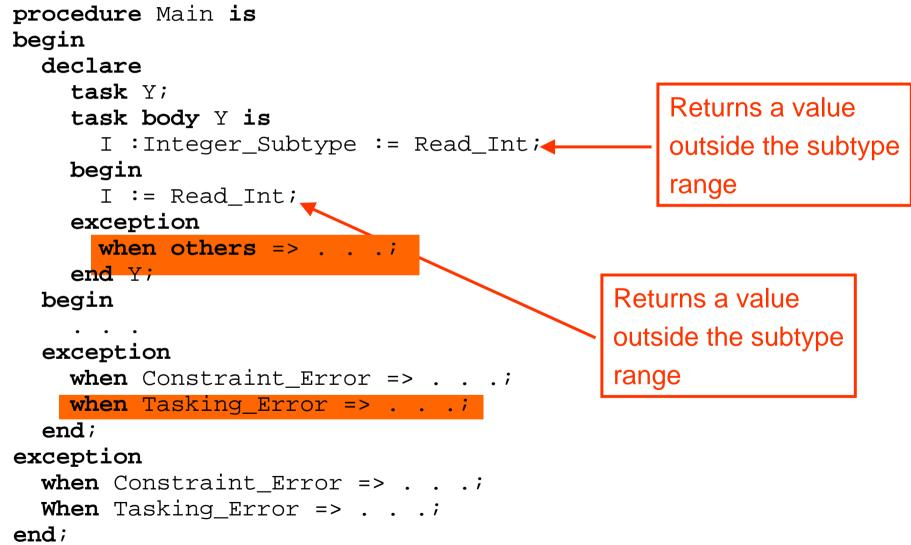
Exam Problem

 For every task in the following Ada program, indicate its parent and guardian (master) and, if appropriate its children and dependents. Also indicate the dependents of the Main and Hierarchy procedures

```
procedure Main is
  procedure Hierarchy is
    task A;
    task type B;
    type PB is access B;
    pointerB : PB;
    task body A is separate;
    task body B is
    begin
      -- sequence of statements
    end B;
  begin . . . end Hierarchy;
begin
  Hierarchy;
end Main;
```

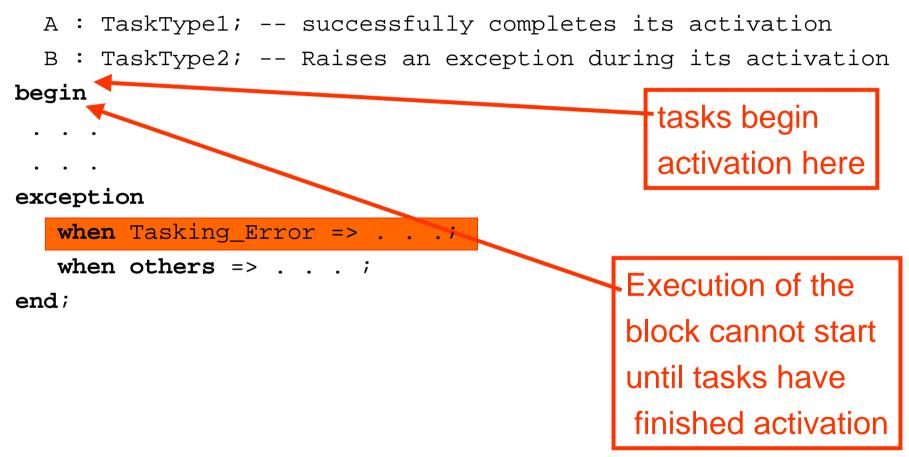
```
task body A is
  task C;
  task D;
  task body C is
  begin
    -- seq of statements including
    pointerB := new B;
  end C;
  task body D is
    another PointerB : PB;
  begin
    another PointerB := new B;
  end D;
begin
  -- sequence of statements
end A;
                     © Alan Burns and Andy Wellings, 2001
```

What happens?



What happens?

declare



Task Identification

- In some circumstances, it is useful for a task to have a unique identifier
- E.g, a server task is not usually concerned with the type of the client tasks. However, there are occasions when a server needs to know that the client task it is communicating with is the same client task with which it previously communicated
- Although the core Ada language provides no such facility, the Systems Programming Annex provides a mechanism by which a task can obtain its own unique identification. This can then be passed to other tasks

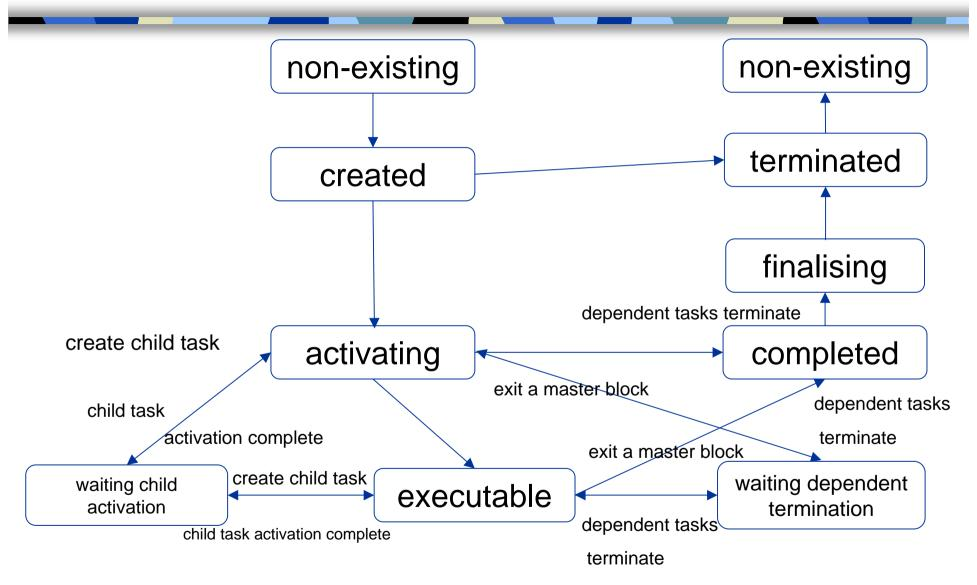
Task Id

Attributes

- The Annex supports two attributes:
 - For any prefix T of a task type, T'Identity returns a value of type Task_Id that equals the unique identifier of the task denoted by T
 - For any prefix E that denotes an entry declaration,
 E'Caller returns a value of type Task_Id that equals the unique identifier of the task whose entry call is being serviced

Care must be taken when using task identifiers since there is no guarantee that, at some later time, the task will still be active or even in scope

Task States in Ada



Concurrency in Java

- Java has a predefined class java.lang.Thread which provides the mechanism by which threads (processes) are created.
- However to avoid all threads having to be child classes of Thread, it also uses a standard interface

```
public interface Runnable {
```

```
public abstract void run();
```

```
    Hence, any class which wishes to express concurrent
execution must implement this interface and provide the
run method
```

```
public class Thread extends Object implements Runnable
  public Thread();
  public Thread(Runnable target);
  public void run();
  public native synchronized void start();
  // throws IllegalThreadStateException
  public static Thread currentThread();
  public final void join() throws InterruptedException;
  public final native boolean isAlive();
  public void destroy();
  // throws SecurityException;
  public final void stop();
  // throws SecurityException --- DEPRECIATED
  public final void setDaemon();
  // throws SecurityException, IllegalThreadStateException
  public final boolean isDaemon();
  // Note, RuntimeExceptions are not listed as part of the
  // method specification. Here, they are shown as comments
```

```
public class UserInterface
{
    public int newSetting (int Dim) { ... }
    ...
}
public class Arm
{
    public void move(int dim, int pos) { ... }
}
UserInterface UI = new UserInterface();
```

```
Arm Robot = new Arm();
```

```
public class Control extends Thread
  private int dim;
  public Control(int Dimension) // constructor
    super();
    dim = Dimension;
  public void run()
    int position = 0;
    int setting;
    while(true)
       Robot.move(dim, position);
       setting = UI.newSetting(dim);
       position = position + setting;
                                                © Alan Burns and Andy Wellings, 2001
```

```
final int xPlane = 0; // final indicates a constant
final int yPlane = 1;
final int zPlane = 2;
```

```
Control C1 = new Control(xPlane);
Control C2 = new Control(yPlane);
Control C3 = new Control(zPlane);
```

```
C1.start();
C2.start();
C3.start();
```

Alternative Robot Control

© Alan Burns and Andy Wellings, 2001

```
public class Control implements Runnable
  private int dim;
  public Control(int Dimension) // constructor
    dim = Dimension;
  public void run()
    int position = 0;
    int setting;
    while(true)
       Robot.move(dim, position);
       setting = UI.newSetting(dim);
       position = position + setting;
```

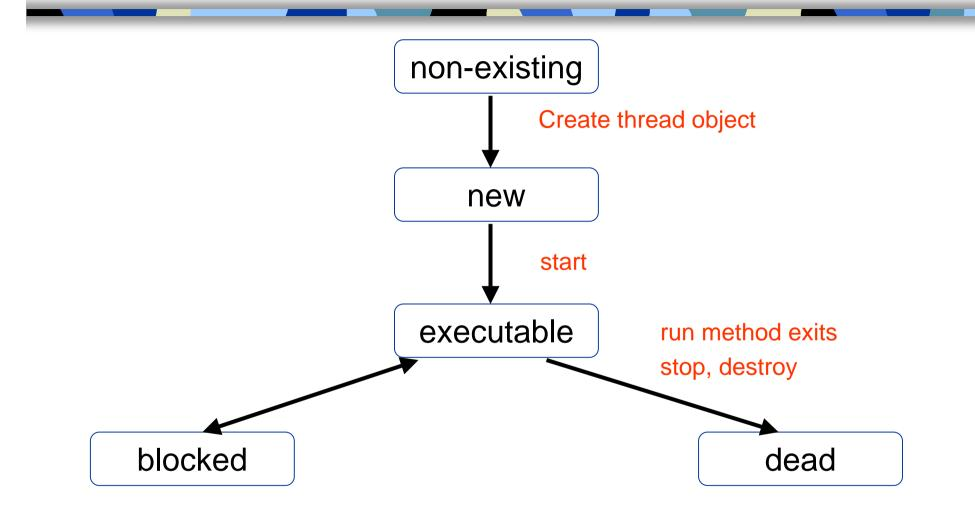
Alternative Robot Control

```
final int xPlane = 0;
final int yPlane = 1;
final int zPlane = 2;
Control C1 = new Control(xPlane); // no thread created yet
Control C2 = new Control(yPlane);
Control C3 = new Control(zPlane);
// constructors passed a Runnable interface and threads created
Thread X = new Thread(C1);
Thread Y = new Thread(C2);
```

```
Thread Z = new Thread(C2);
```

```
X.start(); // thread started
Y.start();
Z.start();
```

Java Thread States



Points about Java Threads

- Java allows dynamic thread creation
- Java (by means of constructor methods) allows arbitrary data to be passed as parameters
- Java allows thread hierarchies and thread groups to be created but there is no master or guardian concept; Java relies on garbage collection to clean up objects which can no longer be accessed
- The main program in Java terminates when all its user threads have terminated (see later)
- One thread can wait for another thread (the target) to terminate by issuing the join method call on the target's thread object.
- The isAlive method allows a thread to determine if the target thread has terminated
 © Alan Burns and Andy Wellings, 2001

A Thread Terminates:

- when it completes execution of its run method either normally or as the result of an unhandled exception;
- via its stop method the run method is stopped and the thread class cleans up before terminating the thread (releases locks and executes any finally clauses)
 - the thread object is now eligible for garbage collection.
 - if a Throwable object is passed as a parameter to stop, then this exception is thrown in the target thread; this allows the run method to exit more gracefully and cleanup after itself
 - stop is inherently unsafe as it releases locks on objects and can leave those objects in inconsistent states; the method is now deemed obsolete (depreciated) and should not be used
- by its destroy method being called destroy terminates the thread without any cleanup (never been implemented in the JVM)

Daemon Threads

- Java threads can be of two types: user threads or daemon threads
- Daemon threads are those threads which provide general services and typically never terminate
- When all user threads have terminated, daemon threads can also be terminated and the main program terminates
- The setDaemon method must be called before the thread is started
- (Daemon threads provide the same functionality as the Ada "or terminate" option on the select statement)

Thread Exceptions

- The IllegalThreadStateException is thrown when:
 - the start method is called and the thread has already been started
 - the setDaemon method has been called and the thread has already been started
- The SecurityException is thrown by the security manager when:
 - a stop or destroy method has been called on a thread for which the caller does not have the correct permissions for the operation requested
- The NullPointerException is thrown when:
 - A null pointer is passed to the stop method
- The InterruptException is thrown if a thread which has issued a join method is woken up by the thread being interrupted rather than the target thread terminating

Concurrent Execution in POSIX

- Provides two mechanisms: fork and pthreads.
- fork creates a new process
- pthreads are an extension to POSIX to allow threads to be created
- All threads have attributes (e.g. stack size)
- To manipulate these you use attribute objects
- Threads are created using an appropriate attribute object

Typical C POSIX interface

typedef ... pthread_t; /* details not defined */
typedef ... pthread_attr_t;

int pthread_attr_init(pthread_attr_t *attr); int pthread_attr_destroy(pthread_attr_t *attr);

```
int pthread_attr_setstacksize(..);
int pthread attr getstacksize(..);
```

/* create thread and call the start_routine with the argument */

int pthread_join(pthread_t thread, void **value_ptr); int pthread_exit(void *value_ptr);

```
/* terminate the calling thread and make the pointer value_ptr
    available to any joining thread */
```

pthread_t pthread_self(void);

All functions returns 0 if successful, otherwise an error number

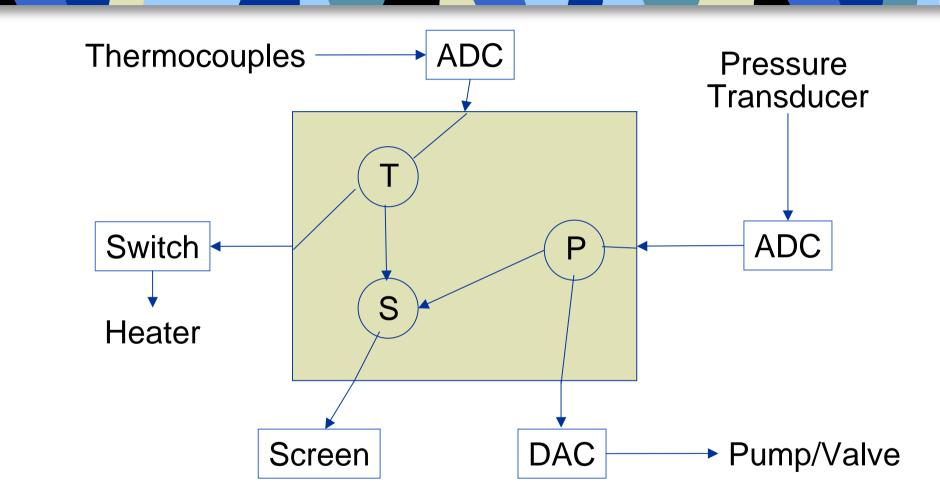
Robot Arm in C/POSIX

```
#include <pthread.h>
pthread attr t attributes;
pthread_t xp, yp, zp;
typedef enum {xplane, yplane, zplane} dimension;
int new setting(dimension D);
void move arm(int D, int P);
void controller(dimension *dim)
  int position, setting;
 position = 0;
  while (1) {
    setting = new setting(*dim);
    position = position + setting;
    move_arm(*dim, position);
  };
  /* note, process does not terminate */
```

```
int main() {
 dimension X, Y, Z;
 void *result;
                               Need JOIN as when a process terminates,
 X = xplane,
                               all its threads are forced to terminate
 Y = yplane;
 Z = zplane;
 PTHREAD ATTR INIT(&attributes);
 /* set default attributes */
 PTHREAD CREATE(&xp, &attributes, (void *)controller, &X);
 PTHREAD CREATE(&yp, &attributes, (void *)controller, &Y);
 PTHREAD CREATE(&zp, &attributes, (void *)controller, &Z);
 PTHREAD JOIN(xp, &result);
 /* need to block main program */
 exit(-1); /* error exit, the program should not terminate */
}
```

SYS_CALL style indicates a call to sys_call with a check for error returns

A Simple Embedded System



 Overall objective is to keep the temperature and pressure of some chemical process within well-defined limits

Possible Software Architectures

- A single program is used which ignores the logical concurrency of T, P and S; no operating system support is required
- T, P and S are written in a sequential programming language (either as separate programs or distinct procedures in the same program) and operating system primitives are used for program/process creation and interaction
- A single concurrent program is used which retains the logical structure of T, P and S; no operating system support is required although a run-time support system is needed

Which is the best approach?

Useful Packages

```
package Data Types is
  type Temp Reading is new Integer range 10..500;
                                                         necessary
  type Pressure_Reading is new Integer range 0..750;
                                                         type
                                                         definitions
  type Heater Setting is (On, Off);
  type Pressure Setting is new Integer range 0..9;
end Data_Types;
with Data Types; use Data Types;
package IO is
  procedure Read(TR : out Temp Reading); -- from ADC
                                                       procedures
  procedure Read(PR : out Pressure Reading);
                                                       for data
  procedure Write(HS : Heater Setting); -- to switch
                                                       exchange
  procedure Write(PS : Pressure Setting); -- to DAC
                                                       with the
  procedure Write(TR : Temp Reading); -- to screen
                                                       environment
  procedure Write(PR : Pressure_Reading); -- to screen
end IO;
```

Control Procedures

end Control_Procedures;

Sequential Solution

```
with Data Types; use Data Types; with IO; use IO;
with Control Procedures; use Control Procedures;
procedure Controller is
  TR : Temp Reading;
  PR : Pressure Reading;
  HS : Heater Setting;
  PS : Pressure Setting;
begin
  loop
                                          No O.S. Required
    Read(TR); -- from ADC
    Temp Convert(TR,HS);
    Write(HS); -- to switch
    Write(TR); -- to screen
    Read(PR);
    Pressure Convert(PR,PS);
    Write(PS);
    Write(PR);
  end loop; -- infinite loop
end Controller;
                                                © Alan Burns and Andy Wellings, 2001
```

Disadvantages of the Sequential Solution

- Temperature and pressure readings must be taken at the same rate
- The use of counters and if statements will improve the situation
- But may still be necessary to split up the conversion procedures <u>Temp_Convert</u> and <u>Pressure_Convert</u>, and interleave their actions so as to meet a required balance of work
- While waiting to read a temperature no attention can be given to pressure (and vice versa)
- Moreover, a system failure that results in, say, control never returning from the temperature Read, then in addition to this problem no further calls to Read the pressure would be taken

An Improved System

with Data_Types; use Data_Types; with IO; use IO; with Control_Procedures; use Control_Procedures; procedure Controller is

TR : Temp_Reading; PR : Pressure_Reading;

HS : Heater_Setting; PS : Pressure_Setting;

Ready_Temp, Ready_Pres : Boolean;

begin

loop

```
if Ready_Temp then
    Read(TR); Temp_Convert(TR,HS);
    Write(HS); Write(TR);
end if;
if Ready_Pres then
    Read(PR); Pressure_Convert(PR,PS);
    Write(PS); Write(PR);
end if;
end loop;
end Controller;
```

What is wrong with this?

Problems

- The solution is more reliable
- Unfortunately the program now spends a high proportion of its time in a busy loop polling the input devices to see if they are ready
- Busy-waits are unacceptably inefficient
- Moreover programs that rely on busy-waiting are difficult to design, understand or prove correct

The major criticism with the sequential program is that no recognition is given to the fact that the pressure and temperature cycles are entirely independent subsystems. In a concurrent programming environment this can be rectified by coding each system as a task.

Using O.S. Primitives I

```
package OSI is
  type Thread_ID is private;
  type Thread is access procedure;
  function Create_Thread(Code : Thread)
        return Thread_ID;
   -- other subprograms
  procedure Start(ID : Thread_ID);
private
  type Thread_ID is ...;
end OSI;
```

Using O.S. Primitives II

```
package Processes is
    procedure Temp_C;
    procedure Pressure_C;
end Processes;
```

```
with IO; use IO;
with Control_Procedures; use Control_Procedures;
package body Processes is
procedure Temp_C is
TR : Temp_Reading; HS : Heater_Setting;
begin
loop
Read(TR); Temp_Convert(TR,HS);
Write(HS); Write(TR);
end loop;
end Temp C;
```

Using O.S. Primitives III

procedure Pressure_C is

- PR : Pressure_Reading;
- PS : Pressure_Setting;

begin

loop

Read(PR);
 Pressure_Convert(PR,PS);
 Write(PS);
 Write(PR);
 end loop;
end Pressure_C;
end Processes;

Using O.S. Primitives IV

```
with OSI, Processes; use OSI, Processes;
procedure Controller is
   TC, PC : Thread_ID;
begin
   TC := Create_Thread(Temp_C'Access);
   PC := Create_Thread(Pressure_C'Access);
   Start(TC);
   Start(PC);
end Controller;
```

Better, more reliable solution

For realistic OS, solution becomes unreadable!

Ada Tasking Approach

with Data_Types; use Data_Types; with IO; use IO; with Control_Procedures; use Control_Procedures; procedure Controller is

```
task Temp Controller;
                                task Pressure Controller;
  task body Temp Controller is
                                task body Pressure Controller is
    TR : Temp Reading;
                                     PR : Pressure Reading;
    HS : Heater_Setting;
                                     PS : Pressure Setting;
  begin
                                  begin
    loop
                                     loop
      Read(TR);
                                       Read(PR);
      Temp Convert(TR,HS);
                                       Pressure Convert(PR,PS);
      Write(HS); Write(TR);
                                       Write(PS); Write(PR);
    end loop;
                                     end loop;
  end Temp Controller;
                                  end Pressure Controller;
begin
  null;
```

end Controller;

Advantages of Concurrent Approach

- Controller tasks execute concurrently and each contains an indefinite loop within which the control cycle is defined
- While one task is suspended waiting for a read the other may be executing; if they are both suspended a busy loop is not executed
- The logic of the application is reflected in the code; the inherent parallelism of the domain is represented by concurrently executing tasks in the program

Disadvantages

- Both tasks send data to the screen, but the screen is a resource that can only sensibly be accessed by one process at a time
- A third entity is required. This has transposed the problem from that of concurrent access to a nonconcurrent resource to one of resource control
- It is necessary for controller tasks to pass data to the screen resource
- The screen must ensure mutual exclusion
- The whole approach requires a run-time support system

OS versus Language Concurrency

- Should concurrency be in a language or in the OS?
- Arguments for concurrency in the languages:
 - It leads to more readable and maintainable programs
 - There are many different types of OSs; the language approach makes the program more portable
 - An embedded computer may not have any resident OS
- Arguments against concurrency in a language:
 - It is easier to compose programs from different languages if they all use the same OS model
 - It may be difficult to implement a language's model of concurrency efficiently on top of an OS's model
 - OS standards are beginning to emerge
- The Ada/Java philosophy is that the advantages outweigh the disadvantages

Summary of Concurrent Programming

- The application domains of most real-time systems are inherently parallel
- The inclusion of the notion of process within a real-time programming language makes an enormous difference to the expressive power and ease of use of the language
- Without concurrency the software must be constructed as a single control loop
- The structure of this loop cannot retain the logical distinction between systems components. It is particularly difficult to give process-oriented timing and reliability requirements without the notion of a process being visible in the code

Summary Continued

- The use of a concurrent programming language is not without its costs. In particular, it becomes necessary to use a run-time support system to manage the execution of the system processes
- The behaviour of a process is best described in terms of states
 - non-existing
 - created
 - initialized
 - executable
 - waiting dependent termination
 - waiting child initialization
 - terminated

Variations in the Process Model

- structure
 - static, dynamic
- level
 - top level processes only (flat)
 - multilevel (nested)
- initialization
 - with or without parameter passing
- granularity
 - fine or coarse grain
- termination
 - natural, suicide
 - abortion, untrapped error
 - never, when no longer needed
- representation
 - coroutines, fork/join, cobegin, explicit process declarations Andy Wellings, 2001

Ada, Java and C/POSIX

- Ada and Java provide a dynamic model with support for nested tasks and a range of termination options.
- POSIX allows dynamic threads to be created with a flat structure; threads must explicitly terminate or be killed.